


Schindler 5500

Design lines, colors and materials.

Design that speaks to your senses.





## Freedom of design

Create the look and feel you like. Combine colors, materials, lighting, mirrors, handrails and fixtures to achieve the ambiance that fits both your ideas and your building. Choose from one of our four interior design lines or design the whole car to your own taste with the Libertà option.




Our favorite designs just give you an idea of what is possible and can be easily combined. If you like to be more creative, you can even design your own car.

# The whole variety – in five steps only. This elevator follows your ideas.

### Step 1



**Combine colors and materials.** Choose out of four design lines or combine with glass walls and doors.



Step 2




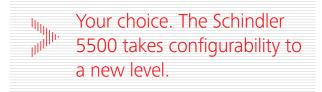
**Select your operating panels.** Integrate stainless steel or glass panels in black or white.





Pick a floor and ceiling. Choose from stainless steel ceiling options with a matt or gold finish and matching floors.





### Step 4



#### Choose the lighting.

Create ambiance with direct or indirect lighting and different lighting designs like square, spot or curve.



### Step 5



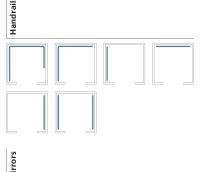
#### Add options.

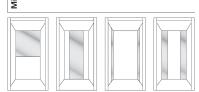
Handrails and mirrors complete the car. Illuminated handrails are an additional highlight.

### Fits your style



The bare car option allows up to 50 % of the car's rated capacity as additional weight for your interior.





### Navona Functional and durable

Provide clarity and solid comfort to your car with this robust design line. Fresh colors, a contrasting rear wall, the option of three different floors or a bare floor make Navona the right choice for residential applications.

Stainless steel can be added to rear and side walls. Navona's interior stands for long lasting functionality right where it is needed.

## Times Square Modern and versatile

Determine your contemporary look. Choose from warm or cool colors to create a fresh look or combine the options to enhance contrast for more depth. Select glass doors and walls for transparency. Use a bare car option to create your style and taste. Times Square adds distinctive features to any public, commercial or residential building.


### Park Avenue Sophisticated and elegant

Discover pure elegance with back painted glass walls or choose wood laminate to create a more contemporary ambiance. The optional wave design, a rounded transition from ceiling to rear wall, gives your car a unique appearance. An additional highlight is a gold or silvershimmer from our metallic glass collection or a bronze or satinated grey finish on stainless steel. Matched lighting perfects the stylish design of this elevator – an ideal fit for representative buildings like high-end residential, hotels and offices.

### Sunset Boulevard Inspirational and full of character

Aim high for passenger excitement in upmarket locations like hotels, clubs and restaurants. The combination of premium quality materials and splashy


color gradients make this car a unique experi- ence. Lighting and ceiling concepts create a fascinating atmosphere. Make your elevator become your stage.



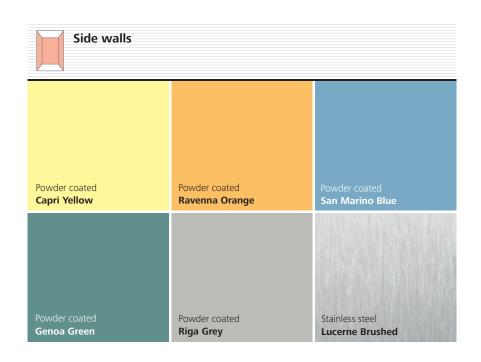
### Navona


### Functional and durable






#### lote









### Times Square Modern and versatile





#### **Multicolor options**

Play with fresh and vibrant colors. Choose from a range of warm and cold colors that look great on their own, but also stunning when combined.

#### Laminate and stainless steel

Create a different ambiance by selecting different materials. For a fresh look and feel, choose from colorful laminates. Stainless steel gives a more clean and modern look. Combine both materials for more individuality.

#### Glass walls and doors

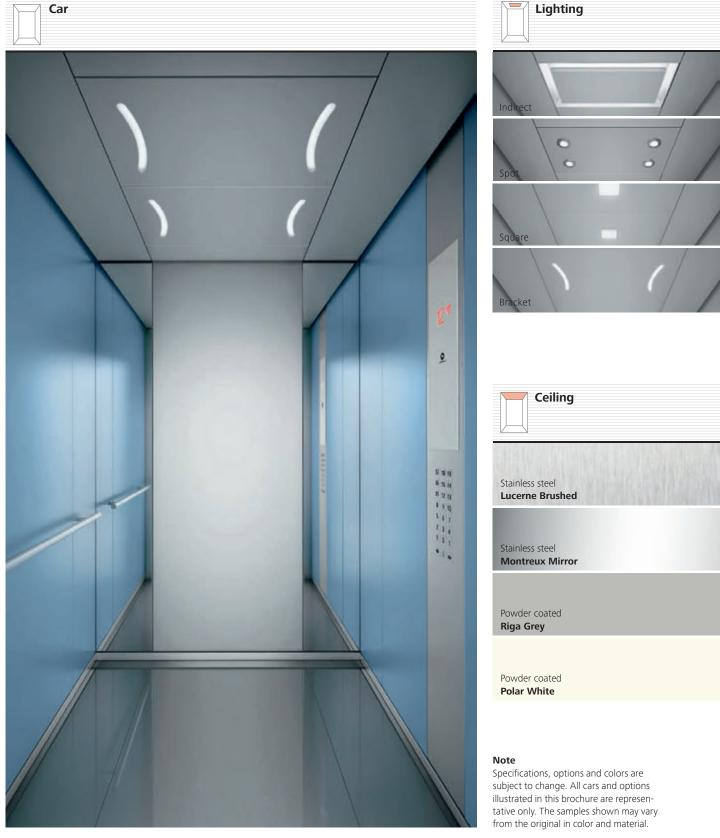
Add panorama to your elevator. Select glass panels for side walls or rear wall, or both for complete transparency.


Walls
Laminate
Tangier Orange




### Times Square

### Let color speak your language.










### Park Avenue Sophisticated and elegant











#### **Back painted glass**

By putting color behind glass, you create a high gloss and vibrant effect that adds a pleasant ambiance to your car. In order to make the back painted glass walls perfectly fit the overall appearance of the building, you can either choose from pre-selected colors or optionally specify any NCS (Natural Color System) color.

#### Wave

The optional "wave", a rounded design element that beautifully merges ceiling and rear wall, provides the car with unique elegance.

#### Illuminated handrails


Highlight your car with illuminated handrails for a special effect and a lasting impression.

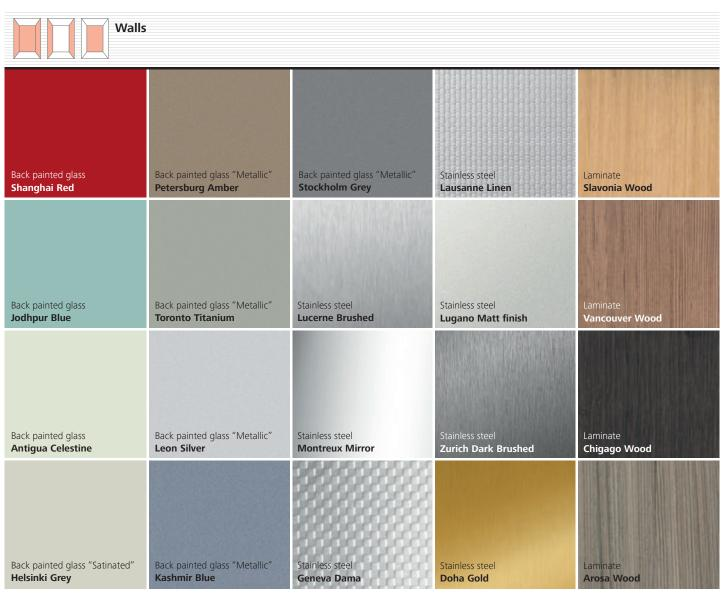
#### Glass walls and doors

Select transparent glass panels for side walls or rear wall, or both to add marvelous panorama to your elevator.

### Park Avenue

### From contemporary to elegant.






#### +Back painted glass option

Define your own NCS color.



#### Note



### Sunset Boulevard Inspirational and full of character







#### Digital print on satinated glass

Gorgeous and intense colors, emphasized through satin glass for more elegance. From atmospheric blue-red to warm gray-beige color gradients, this design allows you to create a fascinating ambiance and an unforgettable ride experience.

#### Digital print on stainless steel

Create ambiance not only with colors but with eyecatching patterns printed on stainless steel. Choose clear structured geometrical forms or bold organic designs. No matter the size of your car, digital decoration patterns always look stunning.

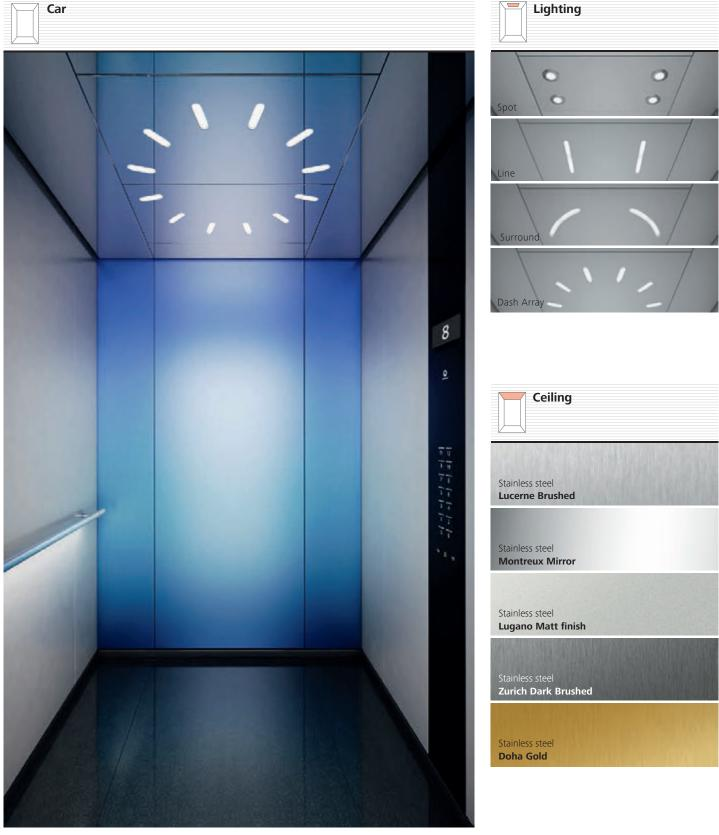
#### Illuminated handrails

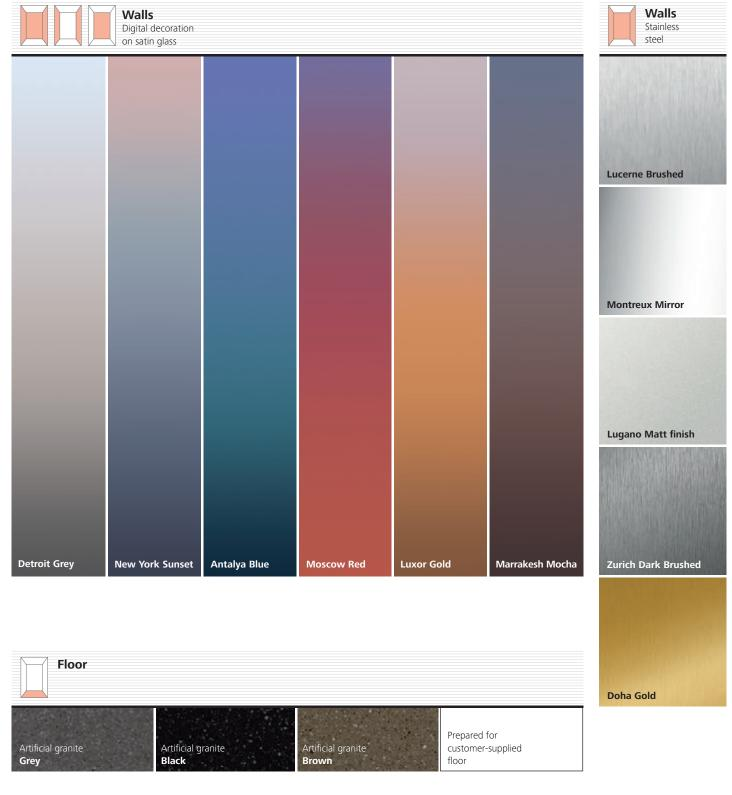
Small details, big impact. Illuminated handrails give the car a unique final touch.

#### Glass walls and doors

Add panorama to your elevator. Select glass panels for side walls or rear wall, or both for complete transparency.

### Sunset Boulevard Digital print on satinated glass





#### Note

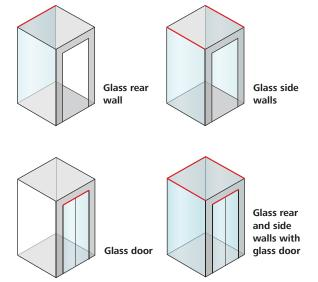
# Eye-catching transparency From glass walls and doors to glass cars

#### Glass walls and doors for more transparency

Experience maximum visibility and unique views like never before. Select from a wide range of glass doors that suit your application. Glass can be selected for side and rear walls of the car for complete transparency or combined with other car interior materials from the Times Square, Park Avenue and Sunset Boulevard design lines.




Frames for glass walls are available in two stainless steel finishes.



#### Note





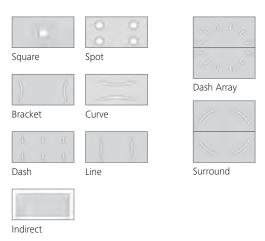
### Libertà – Personalize your elevator

#### Do you want to put yourself in the design director's chair?

With the Libertà option, enjoy the possibility to create your own car interior with a free choice of combinations. Select the ceiling, combine any wall and floor colors from our 4 distinct décor lines and choose your options. The bare car option allows up to 50 % of the car's rated capacity as additional weight giving you full freedom for customized interiors.

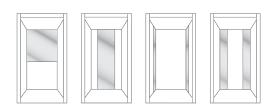
#### Lightings

Lightings complement the ambiance in your elevator. Select from 9 lighting styles with direct or indirect lighting to create the desired atmosphere in your car. Depending on car dimension one or two lighting elements are mounted. Elements Surround and Dash Array are only available in a limited range of car dimensions.




#### Mirrors

Mirrors always add a special sense of space to rooms and buildings. In order to give your car more appeal and depth, the side walls or the rear wall can be provided with a full-height or half-height safety-glass mirror.



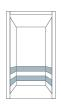
#### **Handrails**

Even though your elevator travels smoothly and with almost no sound, handrails convey a feeling of security. Stainless steel handrails match the interior and shapes of your car and can be mounted to the side and rear walls. Illuminated handrails are an additional highlight and add to the overall ambiance of the car. Available in straight, straight with curved ends and revolving layout.

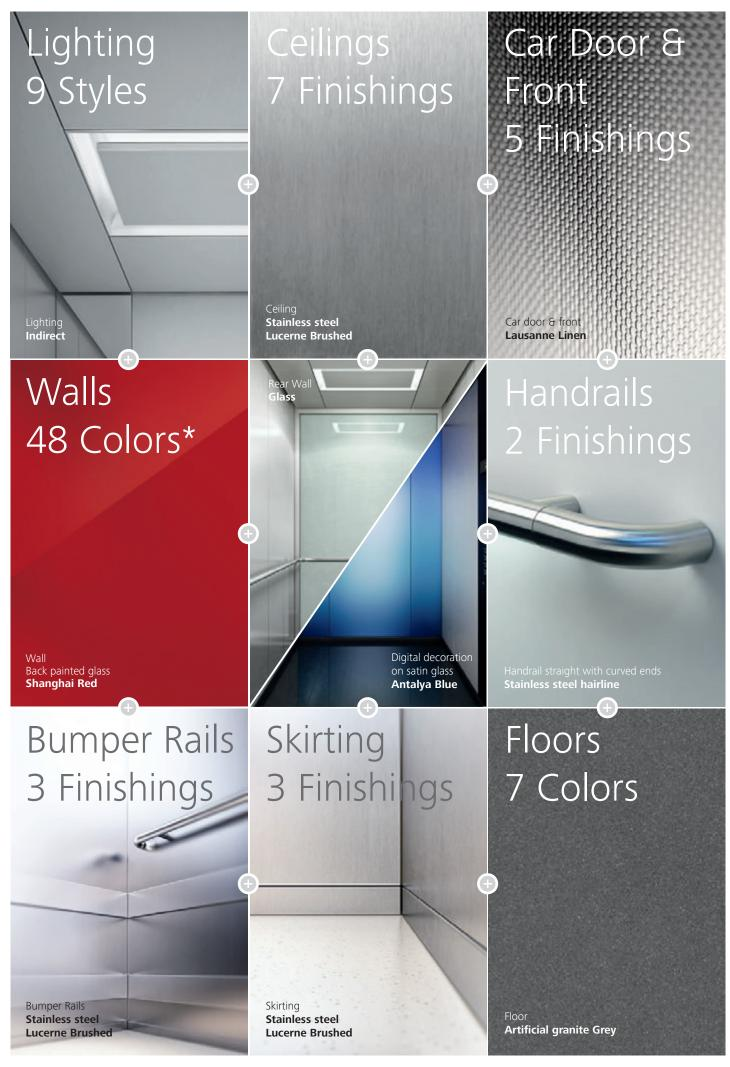


#### **Bumper rails**

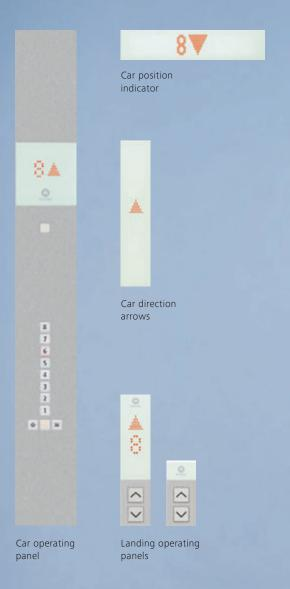
To protect your car wall from damage bumper rails can be mounted as an option. Choose from different heights depending on your requirements. Available in stainless steel, PVC or wood.



#### Note



### Elegant design. Easy to operate. An invitation to passenger control.



#### Linea 100

Functional design in stainless steel. Integrated white glass display with large, easily readable red LED dot matrix. Clear push buttons with red call confirmation.

#### **Optional features:**

- Concealed attendant box
- Key switches
- Braille on buttons





#### Linea 300

Car operating

panels

Versatile in decoration. Modern and robust face plate in stainless steel, mirror polished or linen. Push buttons with clear white illumination which turns red when call is recognized. Glass panel in white or black with large, easily readable, high-resolution red LED dot matrix display.

#### **Optional features:**

- TFT LCD screen
- Concealed attendant box
- Different mounting options for landing fixtures
- Key switches
- Card reader
- Braille on buttons



### More options for a better fit.

Schindler offers you numerous elevator design features and functionality options across all relevant categories. The following list provides a condensed overview of choices in each theme group. It allows you to tailor your elevator and achieve a perfect fit with your building.

#### Interior design

- Glass doors and glass wall panels
- LED lighting integrated in ceiling panel
- Bare car option, add up to 50% of the rated load
- Back painted glass in various colors
- Digital print on stainless steel or satinated glass
- Illuminated handrail

#### **Performance**

- Up to 8 cars in a group or extendable with PORT Technology
- Advanced drive technology
- Double entrance with parallel or selective door opening
- Active door locking
- Enhanced ride quality kit
- Schindler Direct ready

#### Accessibility

- Schindler PORT Technology
- Building monitoring interface
- Accessibility for passengers with disabilities
- Multi-language voice signalization
- Mechanical or touch-sensitive operating panel
- Attendant service

#### Security


- 3D Light curtain on doors
- Floor access control
- Interface for CCTV
- Remote alarm
- Automatic evacuation
- Fire services
- Firefighter elevator (EN81-72 2015)
- Earthquake operation (EN81-77)

#### Green

- LED lighting
- Eco Mode, enhanced standby
- Floor lighting control
- Halogen-free cabling
- Regenerative drive



To assist you in selecting the features for your building, please contact your Schindler sales representative.



# digitalplan.schindler.com 24/7 elevator and escalator planning





Be Schindler. Be a Planner.